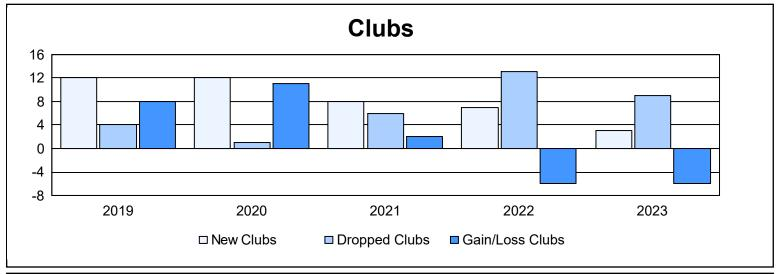
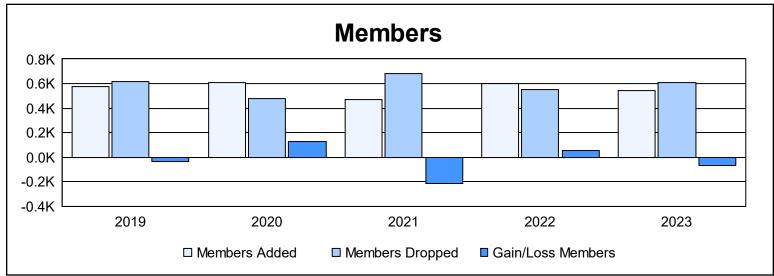
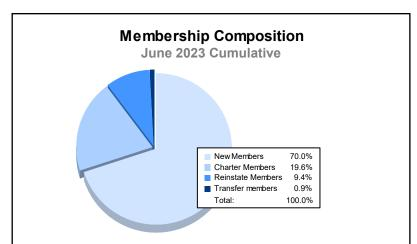
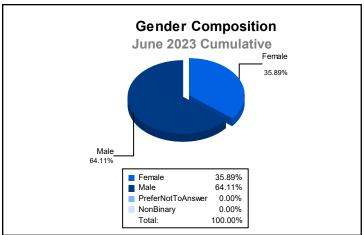
District 321 E As of June 2023 Cumulative

Year	New Clubs	Dropped Clubs	Gain/ Loss Clubs	New Members	Charter Members	Reinstate Members	Transfer Members	Total Member Added	Total Members Dropped	Gain/ Loss Members
2018-2019	12	4	8	241	302	29	5	577	614	-37
2019-2020	12	1	11	294	272	32	7	605	478	127
2020-2021	8	6	2	260	171	30	10	471	684	-213
2021-2022	7	13	-6	388	173	24	19	604	548	56
2022-2023	3	9	-6	378	106	51	5	540	611	-71
Average	8	7	2	312	205	33	9	559	587	-28









MBR0065 Page 2 of 2 5/10/2024 0:27:52PM